345 GC

HYDRAULIC EXCAVATOR



Cat® C9.3B engine meets Brazil MAR-1 and China Nonroad Stage III emission standards, equivalent to U.S. EPA Tier 3 and EU Stage IIIA

NEXT GENERATION EXCAVATORS

Cat® Next Generation Excavators offer you more choices than ever for your business.

- + MORE MODEL OPTIONS
- + MORE STANDARD TECHNOLOGIES
- + MORE PRICE POINTS

Ready to help you make your business stronger, Cat Next Generation Excavators give you new ways to get the most work done at the lowest cost – so you put more money in your pocket.



CAT® 345 GC

RELIABLE. COMFORTABLE. PRODUCTIVE.


The **CAT 345 GC** offers you the ideal balance of dependable performance, operator productivity features, and reduced costs. The Cat 345 GC is a smart choice for operations where high reliability and low-cost-per-hour performance are priorities.



INCREASE FUEL EFFICIENCY **UP TO 25%**¹

A precise combination of lower engine speed and large hydraulic pump delivers more work per unit of fuel.

¹ Compared to 349D2 Tier 3 global fuel burn averages.



WORK SMART. SAVE MONEY.

The Cat 345 GC is equipped with two power modes to help manage fuel consumption for your specific applications: Power Mode and the new Smart Mode.

Power Mode delivers maximum productivity in high-demand applications like truck loading and trenching.

Smart Mode automatically matches engine speed and hydraulic power to demand for the highest fuel efficiency in any application.

Use Operator ID and the excavator will remember your mode preference.



With extended maintenance intervals, you get more done at a lower cost compared to the 349D2 Tier 3 excavator. Consolidated filter locations make service faster. Hydraulic, air, and fuel filters have increased capacity and longer life.

KEY MAINTENANCE COST REDUCTIONS INCLUDE:

- + Consolidated filter locations to reduce service time.
- Oil and fuel filters with extended maintenance intervals.
- + New hydraulic filter with higher dirt holding capacity.
- New Cat air filter with double the dust holding capacity of the previous filter.

INTERVAL Improvements	D2 SERIES	345 GC NEXT GENERATION
	Interval – hours	Interval – hours
Replace Fuel Filters	500	1,000
Replace Hydraulic System Return Filter	2,000	3,000
Replace Hydraulic System Pilot Filter	1,000	No pilot filter needed
Replace Hydraulic System Case Drain Filter	1,000	Clean mesh + magnet as needed
Replace Fuel Tank Cap Filter	1,000	2,000
Lube Swing Bearing	250	500

CAT EQUIPMENT MANAGEMENT TECHNOLOGY

TAKES THE GUESSWORK OUT OF MANAGING YOUR EQUIPMENT

Cat Equipment Management telematics technology helps take the complexity out of managing your jobsites – by gathering data generated by your equipment, materials, and people – and serving it up to you in customizable formats.



○ PRODUCT LINK™

Product Link™ collects data automatically and accurately from your assets — any type and any brand. Information such as location, hours, fuel usage, productivity, idle time, maintenance alerts, diagnostic codes, and machine health can be viewed online through web and mobile applications.



VISIONLINK®

Access information anytime, anywhere with VisionLink® — and use it to make informed decisions that boost productivity, lower costs, simplify maintenance, and improve safety and security on your jobsite. With different subscription level options, your Cat dealer can help you configure exactly what you need to connect your fleet and manage your business, without paying for extras you don't want. Subscriptions are available with cellular or satellite reporting (or both).

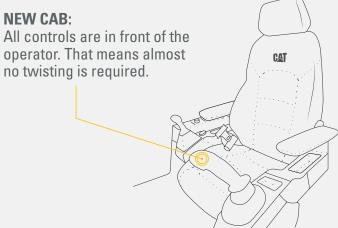
CAB TAKES THE HARD OUT OF WORK

Sites where excavators typically work are rugged and challenging. That's why it's important that the 345 GC cab protects the operator as much as possible from fatigue, stresses, sounds, and temperatures of the job.



WE'VE GOT YOUR BACK.

BACK PAIN IS ONE OF THE MOST COMMON REASONS PEOPLE MISS WORK.*



OLD CAB: 2,000+ twists a year to reach controls in back of cab that can strain your back.

ASSUME 1 TWIST PER HOUR 1 TWIST × 8-HOUR WORKDAY = 8 TWISTS PER DAY 8 TWISTS × 5 WORKDAYS PER WEEK = 40 TWISTS PER WEEK 40 TWISTS × 52 WEEKS PER YEAR = 2,080 TWISTS PER YEAR

*SOURCE: HTTPS://WWW.NINDS.NIH.GOV/DISORDERS/PATIENT-CAREGIVER-EDUCATION/FACT-SHEETS/LOW-BACK-PAIN-FACT-SHEET

ISO-CERTIFIED ROPS CAB

The ISO-certified ROPS cab is sound suppressed and sealed. The windows and lower front profile of the machine give outstanding visibility to the work area without the strain of constantly leaning forward.

ALL-AROUND VISIBILITY

Large windows at the front, sides, and rear give excellent visibility in all directions from the operator seat. The ROPS structure uses narrow front cab pillars to allow a wider field of view to the front. Plus, with the standard rearview camera, operators will always be aware of what's surrounding the excavator.

EASY ACCESS, CONNECTIVITY, AND STORAGE

Convenience features include Bluetooth® integrated radio, USB ports for charging and phone connectivity, 12V DC outlets and AUX port, ample front and back storage, and cup and bottle holders.





TOUCHSCREEN MONITOR

Most machine settings can be controlled through the high-resolution touchscreen monitor. It offers 42 languages and is easy to reach from the seat — no twisting or turning to reach switches. A handy jog dial control and shortcut keys are also ergonomically positioned on the right console.



SEAT AND CONSOLE

Efficiency of movement is critical to keeping operators productive and alert all shift long. The 345 GC seat is wide and adjustable so operators of any size can work comfortably.



CUSTOMIZABLE JOYSTICKS


Joystick function can be customized through the monitor. Joystick pattern as well as response can be set to match operator preference. All preferences are saved with Operator ID and restored at log in. Make moving the excavator much easier with Cat Stick Steer. Simply push a button and use one hand to travel and turn instead of both hands or feet on levers or pedals.



KEYLESS PUSH START

The 345 GC uses a keyless push-button engine start. This adds security for the machine by using Operator ID codes to limit and track machine access. Codes can be entered manually, via an optional Bluetooth key fob.







SAFETY FEATURES

LOOK OUT FOR YOUR PEOPLE AND YOUR EQUIPMENT

Routine maintenance checks can be performed faster, easier, and safer with ground-level access to the air precleaner, the fuel water separator, fuel tank water and sediment drains, and cooling system coolant level check. Getting up to the engine compartment is aided with handrails and anti-skid surfaces.

KEEP YOUR EXCAVATOR SECURE

Use your PIN code on the monitor, the optional Bluetooth key fob, to enable the push-button starting feature.



INCREASE YOUR PRODUCTIVITY AND PROFIT WITH CAT ATTACHMENTS

You can easily expand the performance of your machine by utilizing any of the variety of Cat attachments. Each Cat attachment is designed to fit the weight and horsepower of Cat excavators for improved performance, safety, and stability.

BUCKETS



HYDRAULIC HAMMERS



PREVENT HAMMER WEAR AND TEAR

Auto hammer stop shuts the hammer off after 30 seconds of continuous firing to prevent the tool and excavator from overworking.

QUICK COUPLERS



VIBRATORY PLATE COMPACTORS



TECHNICAL SPECIFICATIONS

See cat.com for complete specifications.

ENGINE				
Engine Model	C9.3B			
Engine Power – ISO 9249	258 kW 346 hp			
Engine Power – ISO 14396	259 kW 347 hp			
Engine RPM				
Operation	1,750 rpm			
Travel	1,900 rpm			
Bore	115 mm 5 in			
Stroke	149 mm 6 in			
Displacement	9.3 L 568 in ³			
HYDRAULIC SYSTEM				
Main System – Maximum Flow – Implement	630 L/min 166 gal/min (315 L/min (83 gal/min × 2 pumps) × 2 pumps)			
Maximum Pressure – Equipment – Implement	35 000 kPa 5,076 psi			
Maximum Pressure – Travel	35 000 kPa 5,076 psi			
Maximum Pressure – Swing	28 000 kPa 4,061 psi			
SWING MECHANISM	И			
Swing Speed	8.27 rpm			
Maximum Swing Torque	155 kN·m 114,543 lbf-ft			
WEIGHTS				
Operating Weight	42 200 kg 93,000 lb			
Reach boom, R2.9TB (9'6") stick, HD 2.41 m³ (3.15 yd³) bucket, 600 mm (24") double grouser shoes, 9 mt (19,842 lb) counterweight.				
SERVICE REFILL CAPACI	TIES			
Fuel Tank Capacity	600 L 158.5 gal			
Cooling System	40 L 10.5 gal			
Engine Oil (with filter)	32 L 8.5 gal			
Swing Drive	13.5 L 3.6 gal			
Final Drive (each)	8 L 2.1 gal			
Hydraulic System (including tank)	423 L 111.7 gal			
Hydraulic Tank (including suction pipe)	186 L 49.1 gal			

DIMENSIONS	
Boom	Reach 6.9 m (22'8")
Stick	Reach R2.9TB (9'6")
Bucket	HD 2.41 m ³ (3.15 yd ³)
Shipping Height (top of cab)	3230 mm 10'7"
Handrail Height	3370 mm 11'0"
Shipping Length	11 620 mm 38'1"
Tail Swing Radius	3530 mm 11'6"
Counterweight Clearance	1300 mm 4'3"
Ground Clearance	520 mm 1'8"
Track Length	5030 mm 16'6"
Length to Center of Rollers	4040 mm 13'3"
Track Gauge	2740 mm 8'11"
Transport Width – 600 mm (24") Shoes	3340 mm 10'11"
WORKING RANGES AND FORCE	S
Boom	Reach 6.9 m (22'8")
Stick	Reach R2.9TB (9'6")
Bucket	HD 2.41 m³ (3.15 yd³)
Maximum Digging Depth	7200 mm 23'7"
Maximum Reach at Ground Line	11 290 mm 37'0"
Maximum Cutting Height	10 540 mm 34'6"
Maximum Loading Height	7210 mm 23'7"
Minimum Loading Height	3130 mm 10'3"
Maximum Depth Cut for 2240 mm (8'0") Level Bottom	7040 mm 23'1"
Maximum Vertical Wall Digging Depth	5390 mm 17'8"
Maximum Vertical Wall Digging Depth Bucket Digging Force (ISO)	5390 mm 17'8" 235 kN 52,860 lbf

STANDARD & OPTIONAL EQUIPMENT

Standard and optional equipment may vary. Consult your Cat dealer for details.

САВ	STANDARD	OPTIONAL
ROPS, standard sound suppression	•	
High-resolution 203 mm (8 in) LCD touchscreen monitor	•	
Mechanically adjustable seat	•	
Cat Stick Steer		•
ENGINE	STANDARD	OPTIONAL
Cold start block heaters		•
Two selectable modes: Power, Smart	•	
Automatic engine speed control	•	
Up to 3300 m (10,830 ft) altitude capability	•	
52° C (126° F) high-ambient cooling capacity	•	
–18° C (0° F) cold start capability	•	
–32° C (–25° F) cold start capability		•
Double element air filter with integrated precleaner	•	
Biodiesel capability up to B20	•	
HYDRAULIC SYSTEM	STANDARD	OPTIONAL
Boom and stick regeneration circuit	•	01 11011712
Electronic main control valve	•	
Automatic hydraulic oil warm up	•	
Reverse swing damping valve	•	
Automatic swing parking brake	•	
High performance hydraulic return filter	•	
Two speed travel	•	
Bio hydraulic oil capability	•	
Fine swing		•
Combined two-way auxiliary circuit		•
Combined two-way auxiliary circuit with hammer return filter		•
UNDERCARRIAGE AND STRUCTURES	STANDARD	OPTIONAL
Long undercarriage	•	
Towing eye on base frame	•	
9 mt (19,842 lb) counterweight	•	
600 mm (24") double grouser, triple grouser, HD triple grouser track shoes		•
700 mm (28") triple grouser track shoes		•

BOOMS AND STICKS	STANDARD	OPTIONAL
6.55 m (21'6") Mass boom		•
6.9 m (22'8") Reach boom		•
2.55 m (8'4") Mass stick		•
2.9 m (9'6") Reach stick		•
2.9 m (9'6") HD Reach stick		•
3.0 m (9'10") Mass stick		•
3.35 m (11'0") Reach stick		•
3.35 m (11') HD Reach stick		•
ELECTRICAL SYSTEM	STANDARD	OPTIONAL
Maintenance-free 1,000 CCA batteries (×2)	•	
Centralized electrical disconnect switch	•	
LED chassis light, RH and LH boom lights, cab lights	•	
CAT TECHNOLOGY	STANDARD	OPTIONAL
Cat Product Link	•	
Auto Hammer Stop	•	
SERVICE AND MAINTENANCE	STANDARD	OPTIONAL
Current langetion of amelian all and final filters		
Grouped location of engine oil and fuel filters	•	
Scheduled Oil Sampling (S·O·S SM) sampling ports	•	
Scheduled Oil Sampling (S·O·S SM)	•	•
Scheduled Oil Sampling (S·O·S SM) sampling ports	• • • • • • • • • • • • • • • • • • •	• OPTIONAL
Scheduled Oil Sampling (S·O·S SM) sampling ports Electric refueling pump with automatic shutoff	STANDARD	OPTIONAL
Scheduled Oil Sampling (S·O·S SM) sampling ports Electric refueling pump with automatic shutoff SAFETY AND SECURITY	STANDARD •	OPTIONAL
Scheduled Oil Sampling (S·O·S SM) sampling ports Electric refueling pump with automatic shutoff SAFETY AND SECURITY Caterpillar One Key security system	STANDARD • • •	OPTIONAL
Scheduled Oil Sampling (S·O·S SM) sampling ports Electric refueling pump with automatic shutoff SAFETY AND SECURITY Caterpillar One Key security system Lockable external tool/storage box	STANDARD • • •	OPTIONAL
Scheduled Oil Sampling (S·O·S SM) sampling ports Electric refueling pump with automatic shutoff SAFETY AND SECURITY Caterpillar One Key security system Lockable external tool/storage box Lockable door, fuel, and hydraulic tank locks	STANDARD	OPTIONAL
Scheduled Oil Sampling (S·O·S SM) sampling ports Electric refueling pump with automatic shutoff SAFETY AND SECURITY Caterpillar One Key security system Lockable external tool/storage box Lockable door, fuel, and hydraulic tank locks Lockable fuel drain compartment Service platform with anti-skid plate	STANDARD • • • • • •	OPTIONAL
Scheduled Oil Sampling (S·O·SSM) sampling ports Electric refueling pump with automatic shutoff SAFETY AND SECURITY Caterpillar One Key security system Lockable external tool/storage box Lockable door, fuel, and hydraulic tank locks Lockable fuel drain compartment Service platform with anti-skid plate and recessed bolts RH handrail and hand hold	STANDARD	OPTIONAL
Scheduled Oil Sampling (S·O·SSM) sampling ports Electric refueling pump with automatic shutoff SAFETY AND SECURITY Caterpillar One Key security system Lockable external tool/storage box Lockable door, fuel, and hydraulic tank locks Lockable fuel drain compartment Service platform with anti-skid plate and recessed bolts RH handrail and hand hold (ISO 2867:2011 Compliant)	STANDARD	OPTIONAL
Scheduled Oil Sampling (S·O·SSM) sampling ports Electric refueling pump with automatic shutoff SAFETY AND SECURITY Caterpillar One Key security system Lockable external tool/storage box Lockable door, fuel, and hydraulic tank locks Lockable fuel drain compartment Service platform with anti-skid plate and recessed bolts RH handrail and hand hold (ISO 2867:2011 Compliant) Signaling/warning horn	STANDARD O O O O O O O O O O O O O O O O O O	OPTIONAL



AEXQ2465-03

For more complete information on Cat products, dealer services and industry solutions, visit us on the web at www.cat.com

© 2021 Caterpillar. All Rights Reserved.

VisionLink is a trademark of Trimble Navigation Limited, registered in the United States and in other countries.

Materials and specifications are subject to change without notice. Featured machines in photos may include additional equipment. See your Cat dealer for available options.

CAT, CATERPILLAR, LET'S DO THE WORK, their respective logos, "Caterpillar Corporate Yellow", the "Power Edge" and Cat "Modern Hex" trade dress as well as corporate and product identity used herein, are trademarks of Caterpillar and may not be used without permission.

www.cat.com www.caterpillar.com



