

C15 ACERT™ Industrial Power Unit

Tier 4 Final, Stage IV Technology 354-433 bkW/475-580 bhp @ 1800-2100 rpm




Image shown may not reflect actual engine configuration

CAT® ENGINE SPECIFICATIONS

FEATURES

Emissions

Designed to meet U.S. EPA Tier 4 Final, EU Stage IV emission standards.

Reliable, Quiet, and Durable Power

World-class manufacturing capability and processes coupled with proven core engine designs assure reliability, quiet operation, and many hours of productive life.

High Performance

Simple and efficient turbocharger with balance valve provides optimal air management and improved fuel efficiency.

Fuel Efficiency

Fuel consumption optimized to match operating cycles of a wide range of equipment and applications.

Fuel & Oil

Tier 4 Final, Stage IV engines require Ultra Low Sulfur Diesel (ULSD) fuel containing a maximum of 15 ppm sulfur, and new oil formulations to support the new technology. Cat® engines are designed to accommodate B20 biofuel. Your Cat dealer can provide more information regarding fuel and oil.

Broad Application Range

Industry-leading range of factory configurable ratings and options for agricultural, materials-handling, construction, mining, forestry, waste, and other industrial applications.

Package Size

Exceptional power density enables standardization across numerous applications. Available factory-installed configurations: full package, including radiator and Clean Emissions Module (CEM); package with CEM, but no radiator; and package with radiator installed, but CEM shipped loose.

Low-Cost Maintenance

Worldwide service delivers ease of maintenance and simplifies the servicing routine. Minimum 5000-hour diesel particulate filter (DPF) ash service interval enables low-cost maintenance. Capable of optimal oil change intervals of up to 500 hours, depending on rating, application, operating conditions, and maintenance practices. Engine is designed for a B10 life of up to 10,000 hours. The S•O•SSM program is available from your Cat dealer to determine oil change intervals and provide optimal performance.

Quality

Every Cat engine is manufactured to stringent standards in order to assure customer satisfaction.

World-class Product Support Offered Through Global Cat Dealer Network

- Scheduled maintenance, including S•O•S[™] sample
- Customer Support Agreements (CSA)
- Caterpillar Extended Service Coverage (ESC)
- Superior dealer service network
- Extended dealer service network through the Cat Industrial Service Distributor (ISD) program

Web Site: For additional information on all your power requirements, visit www.cat-industrial.com.

LEHH0548-01 Page 1 of 4



C15 ACERT™ Industrial Power Unit

Tier 4 Final, Stage IV Technology 354-433 bkW/475-580 bhp @ 1800-2100 rpm

STANDARD ENGINE EQUIPMENT

Control System

Electronic control system, over-foam wiring harness, automatic altitude compensation, power compensated for fuel temperature, remote fan control, configurable software features, engine monitoring system SAE J1939 broadcast and control, integrated Electronic Control Unit (ECU)

Cooling System

Vertical outlet thermostat housing, centrifugal water pump, guidance on cooling system design available through your dealer to ensure equipment reliability

Exhaust System

Mid-mount turbocharged system with rear exhaust configuration

Flywheels and Flywheel Housing

SAE No. 0 and SAE No. 1 flywheel housings; available SAE 1 power take-off housing with optional SAE A, SAE B, and SAE C power take-off drives; engine power can also be taken from the front of the engine with optional attachments

Fuel System

MEUI injection; primary fuel filter, secondary fuel filters, fuel transfer pump, electronic fuel priming

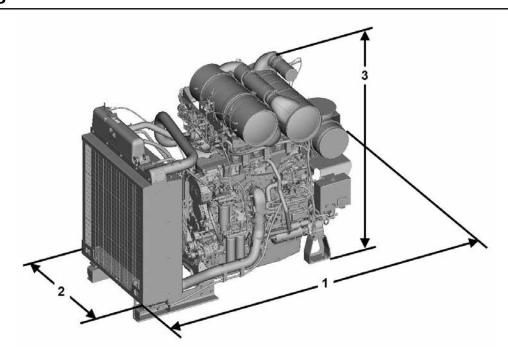
Lube System

Open crankcase ventilation system with fumes disposal (optional OCV filter system); oil cooler, oil filler, oil filter, oil dipstick, oil pump (gear-driven); choice of sumps (front, rear, and center)

Genera

Paint: Cat yellow. Factory-fitted compressors are also available.

DIMENSIONS



(1) Length — 2488 mm (98.0 in)

(2) Width — 1229 mm (48.4 in)

(3) Height — 2006 mm (79.0 in)

Note: Final dimensions dependent on selected options

LEHH0548-01 Page 2 of 4

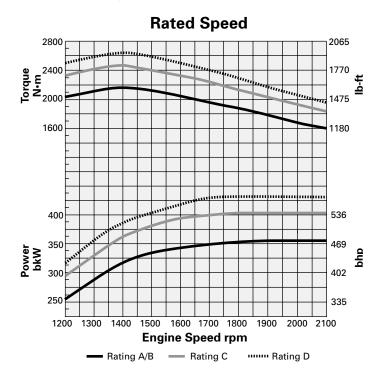


C15 ACERT™ Industrial Power Unit

Tier 4 Final, Stage IV Technology 354-433 bkW/475-580 bhp @ 1800-2100 rpm

PERFORMANCE DATA — PRELIMINARY

Turbocharged-Aftercooled — 1800-2100 rpm



Speed Range

Rating	Aspiration	Rated Speed rpm	Rated Power bkW	Rated Power bhp	Speed rpm	Peak Torque N•m	Peak Torque lb-ft
Α	TA	2100	354	475	1400	2174	1604
В	TA	2100	354	475	1400	2174	1604
С	TA	2100	403	540	1400	2472	1823
D	TA	2100	433	580	1400	2655	1958

RATING DEFINITIONS AND CONDITIONS

IND-A (Continuous) for heavy duty service where the engine is operated at maximum power and speed up to 100% of the time without interruption or load cycling.

IND-B for service where power and/or speed are cyclic (time at full load not to exceed 80%).

IND-C (Intermittent) is the horsepower and speed capability of the engine where maximum power and/or speed are cyclic (time at full load not to exceed 50%).

IND-D for service where maximum power is required for periodic overloads.

Rating Conditions are based on SAE J1995, inlet air standard conditions of 99 kPa (29.31 in Hg) dry barometer and 25°C (77°F) temperature. Performance measured using a standard fuel with fuel gravity of 35° API having a lower heating value of 42 780 kJ/kg (18,390 btu/lb) when used at 29°C (84.2°F) with a density of 838.9 g/L.

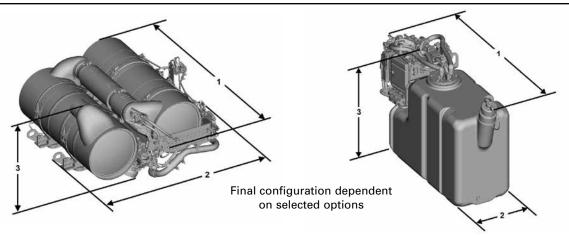
LEHH0548-01 Page 3 of 4



C15 ACERT™ Industrial Power Unit

Tier 4 Final, Stage IV Technology 354-433 bkW/475-580 bhp @ 1800-2100 rpm

AFTERTREATMENT CONFIGURATION



IND-A & IND-B RATINGS 330.2 mm (13 in) DIAMETER STANDARD CONFIGURATION SHOWN

Approximate Size and Weight

- (1) Length 1077 mm (42.4 in)
- (2) Width 1069 mm (42.1 in)
- (3) Height 654 mm (25.7 in)

Weight — 256 kg (564.4 lbs)

IND-C & IND-D RATINGS 355.6 mm (14 in) DIAMETER STANDARD CONFIGURATION SHOWN

Approximate Size and Weight

- (1) Length 1153 mm (45.4 in)
- (2) Width 1112 mm (43.8 in)
- (3) Height 652 mm (25.7 in) Weight — 268 kg (590.8 lbs)

MAXIMUM 48.4 L (51.1 U.S. qt) PETU CONFIGURATION SHOWN

Approximate Size and Weight

- (1) Length 854 mm (33.6 in)
- (2) Width 287 mm (11.3 in)
- (3) Height 551 mm (21.7 in)
- Weight, dry 19.42 kg (42.8 lbs)

CEM Configuration

Standard configuration includes Diesel Particulate Filter (DPF), Diesel Oxidation Catalyst (DOC), Selective Catalytic Reduction (SCR), and supporting structure. Multiple mounting configuration options available for aftertreatment system.

PETU Configuration

Pump Electronic Tank Unit (PETU), consisting of Diesel Exhaust Fluid (DEF) tank with integrated Dosing Control Unit (DCU). Available in different volume configurations.

Contact your Cat dealer for additional information.

AFTERTREATMENT FEATURES

Regeneration: Cat Regeneration System maximizes fuel efficiency during regeneration. Transparent regeneration maximizes uptime.

Mounting: Industrial power units have standard

horizontal mounting.

Service: Minimum 5000-hour diesel particulate filter ash service interval. PETU filter service is 5000 hours.

Available in 12V or 24V systems

STANDARD EMISSIONS CONTROL EQUIPMENT

Cat Regeneration System
CEM: Clean Emissions Module
DOC: Diesel Oxidation Catalyst
ECU: Aftertreatment Electronic Control Unit

DPF: Diesel Particulate Filter **NRS**: NOx Reduction System **SCR**: Selective Catalytic Reduction **PETU**: Pump Electronic Tank Unit

Materials and specifications are subject to change without notice. The International System of Units (SI) is used in this publication. CAT, CATERPILLAR, their respective logos, ACERT, S•0•S, "Caterpillar Yellow" and the "Power Edge" trade dress, as well as corporate and product identity used herein, are trademarks of Caterpillar and may not be used without permission.