# D3K2 Mulcher



#### Features:

# 360° Visibility

Easy viewing of the job site operating area PLUS a rearview camera.

## **Seat Mounted Controls**

Mounted on the air suspension seats, these controls isolate the machine vibration from the operator, reducing operator fatigue.

# **Pressurized Cab**

Heated and air conditioned cab offer comfortable working environment resulting in less operator fatigue and improved productivity.

# **Hinged Radiator Grill**

Allows for easy clean out of radiator without the need for tools.

# **Tractor Platform**

Balanced and rugged for operating in rough terrain and soft underfoot conditions.

# **Long Life Mulching Head**

New Cat® HM518 mulcher frame is designed for longer life using cladding material in high wear areas.

# **Hydraulically Controlled**

Mulcher conveniently operates with a hydraulically operated front door and adjustable push bar.

# **Closed Loop Hydrostatic Circuit**

Delivers efficient, high performance power to the mulcher head, using less pump flow.

## **Reversible Drum**

Easier operation and improved productivity.

## **Drum Speed Bar Indicator**

In-cab indicator, aids operator in managing ground speed and overall mulching productivity.

## **Engine**

Cat C4.4 ACERT™ diesel engine meets U.S. EPA Tier 4 Final/ EU Stage IV emission standards.

# **Undercarriage**

Cat Sealed and Lubricated Track with 406 mm (16 in) or 635 mm (25 in) track shoes provides superior flotation and stability for wide range of operating conditions.

# **Reversing Fan**

Auto reversing fan changes air flow direction to purge debris from radiator and enclosures.



| Engine                      |            |                     |
|-----------------------------|------------|---------------------|
| Engine Model                | Cat C4.4 A | CERT                |
| Rated Net Power @ 2,200 rpm |            |                     |
| SAE J1349                   | 77.6 kW    | 104 hp              |
| ISO 9249/EEC 80/1269        | 77.6 kW    | 104 hp              |
| Bore                        | 105 mm     | 4.13 in             |
| Stroke                      | 127 mm     | 5 in                |
| Displacement                | 4.4 L      | 269 in <sup>3</sup> |

<sup>•</sup> Engine meets Tier 4 Final/Stage IV emission standards.

| Weights                |           |           |
|------------------------|-----------|-----------|
| Operating Weight – XL  | 10 771 kg | 23,746 lb |
| Operating Weight – LGP | 11 203 kg | 24,698 lb |

• Specifications shown are for machine equipped with mulcher, cab ROPS, back-up alarm, operator, coolant, lubricants and full fuel tank.

| Cab               |                        |
|-------------------|------------------------|
| Sound Levels:     |                        |
| ISO 6396:2008     | 79 dB(A)               |
| SAE J1166 FEB2008 | 79 dB(A)               |
| ROPS              | ISO 3471:2008          |
| FOPS              | ISO 3449:2005 Level II |

| Transmission                   |            |           |
|--------------------------------|------------|-----------|
| Drive Pumps                    | 1          |           |
| Track Motors                   | 2          |           |
| Relief Valve Settings          | 48 500 kPa | 7,033 psi |
| Maximum Travel Speed – Forward | 9 km/h     | 5.6 mph   |
| Maximum Travel Speed – Reverse | 10 km/h    | 6.2 mph   |

# **Air Conditioning System**

The air conditioning system on this machine contains the fluorinated greenhouse gas refrigerant R134a (Global Warming Potential = 1430). The system contains 1.6 kg of refrigerant which has a  $CO_2$  equivalent of 2.288 metric tonnes.

| Undercarriage                      |                        |                       |
|------------------------------------|------------------------|-----------------------|
| Number of Rollers (each side)      | 6                      |                       |
| Number of Shoes (each side) –      | 43                     |                       |
| Sealed and Lubricated Track (SALT) |                        |                       |
| Undercarriage                      | 10.6                   | 16:                   |
| Shoe Width – XL                    | 406 mm                 | 16 in                 |
| Shoe Width – LGP                   | 635 mm                 | 25 in                 |
| Length of Track on Ground – XL     | 2248 mm                | 89 in                 |
| Length of Track on Ground – LGP    | 2248 mm                | 89 in                 |
| Track Gauge – XL                   | 1495 mm                | 59 in                 |
| Track Gauge – LGP                  | 1725 mm                | 68 in                 |
| Ground Contact Area – XL           | 18 254 cm <sup>2</sup> | 2,829 in <sup>2</sup> |
| Ground Contact Area – LGP          | 28 550 cm <sup>2</sup> | 4,425 in <sup>2</sup> |
| Ground Pressure – XL               | 42.8 kPa               | 6.2 psi               |
| Ground Pressure – LGP              | 30.0 kPa               | 4.2 psi               |
| Service Refill Capacities          |                        |                       |
| Fuel Tank                          | 195 L                  | 51.5 gal              |
| Crankcase and Filter               | 11 L                   | 2.91 gal              |
| Final Drives, XL (each side)       | 10 L                   | 2.6 gal               |
| Final Drives, LGP (each side)      | 10 L                   | 2.6 gal               |
| Cooling System                     | 22.4 L                 | 5.92 gal              |
| Transmission/Hydraulic Tank        | 59.5 L                 | 15.7 gal              |
| Diesel Exhaust Fluid (DEF) Tank    | 19 L                   | 4.9 gal               |
| Hydraulic Controls                 |                        |                       |
| Pump Output                        | 68 L/min               | 17.7 gal/min          |
| Relief Valve Settings              | 20 600 kPa             | 2,988 psi             |
| Retrieval Winch                    |                        |                       |
| Weight                             | 764 kg                 | 1,684 lb              |
| Winch Drive                        | Hydraulic              |                       |
| Control                            | Hydraulic              |                       |
| Speed                              | Variable               |                       |
| Rope Diameter – recommended        | 13 mm                  | 0.5 in                |
| Rope Diameter – optional           | 16 mm                  | 0.63 in               |
| Drum Capacity – recommended cable  | 85 m                   | 279 ft                |
| Drum Capacity – optional cable     | 78 m                   | 256 ft                |
| Maximum Line Pull – bare drum      | 14 583 kg              | 32,150 lb             |
| Maximum Line Pull – full drum      | 9072 kg                | 20,000 lb             |
|                                    |                        |                       |

15 m/min

24 m/min

50 ft/min

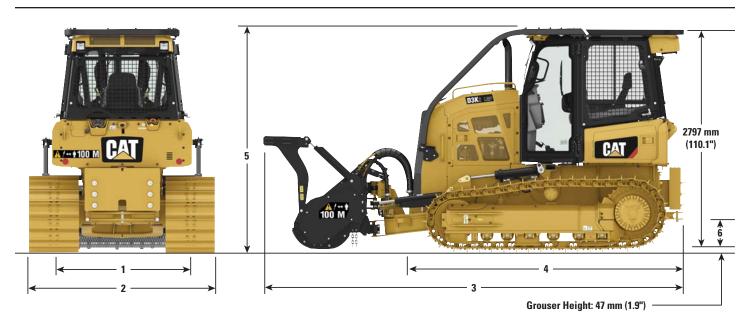
79 ft/min

Maximum Line Speed – bare drum

Maximum Line Speed - full drum

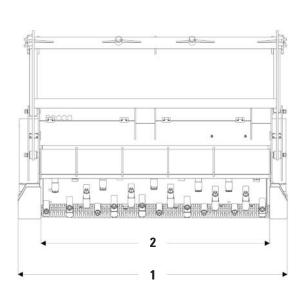
# **Dimensions**

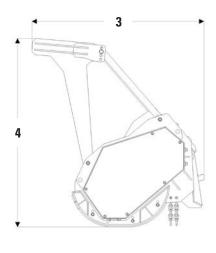
All dimensions are approximate.



|   | Х       | L        | LG      | îP       |
|---|---------|----------|---------|----------|
| 1 Track Gauge                                   | 1495 mm | 58.9 in  | 1725 mm | 67.9 in  |
| 2 Width of Tractor (standard shoes, no mulcher) | 1901 mm | 74.8 in  | 2360 mm | 92.9 in  |
| <b>3</b> Overall Length (with blade)            | 4266 mm | 168 in   | 4255 mm | 167.6 in |
| 4 Length of Basic Tractor (without mulcher)     | 3275 mm | 128.9 in | 3275 mm | 128.9 in |
| <b>5</b> Tractor Height                         | 2845 mm | 112 in   | 2763 mm | 108.8 in |
| 6 Ground Clearance                              | 332 mm  | 13 in    | 332 mm  | 13 in    |

# **Specifications**





|                             | HM!                     | 518      |  |
|-----------------------------|-------------------------|----------|--|
| 1 Overall Width             | 2122 mm                 | 84 in    |  |
| 2 Working Width             | 1822 mm                 | 72 in    |  |
| 3 Length                    | 1354 mm                 | 53 in    |  |
| 4 Overall Height            | 1480 mm                 | 58 in    |  |
| Lift Height                 | 787 mm                  | 31 in    |  |
| Maximum Tilt                | 368 mm                  | 14.5 in  |  |
| Maximum Angle (either side) | 25°                     |          |  |
| Weight                      | 1450 kg 3,197 lb        |          |  |
| Drive Method                | Polychain belt          |          |  |
| Motor                       | Closed loop hydrostatic |          |  |
| Optimum Hydraulic Flow      | 114 L/min 30 gpm        |          |  |
| Optimum Hydraulic Pressure  | 407 bar                 | 5900 psi |  |
| Drum Speed Range            | 2,150-2,450 rpm         |          |  |
| Fixed Teeth Per Drum        | 38                      |          |  |



HM518 Mulcher



Single bolt carbide tooth retention



Mounting point same as blade



Bolt-on wear plates



Rear guard and counterweight



Sweeps and screens



72 inch drum



Drum direction and speed bar



Pressure gauge with color bars

# **D3K2 Mulcher Standard Equipment**

# **Standard Equipment**

Standard equipment may vary. Consult your Cat dealer for details.

#### **ELECTRICAL**

- Alternator, 12 volt, 120 Amp, heavy duty brushless
- · Alarm, backup
- Batteries, heavy duty, maintenance free, 1,500 CCA
- Diagnostic connector
- · Horn, electric
- Lights, halogen, 2 front and 2 rear
- Starter, electric, 12 volt

## **OPERATOR STATION**

- ROPS/FOPS cab
- Cab, polycarbonate windows and air conditioning
- · Seat, air suspended, cloth
- Seatbelt, retractable 76 mm (3 in)
- · Foot pads, dash
- Electronic Monitoring System with:
- Gauges for engine coolant temperature, hydraulic oil temperature and fuel level
- Travel speed limiter, electronic
- -Engine RPM and gear display
- -Hour meter, electric
- Engine air cleaner service indicator, electronic
- Water-in-fuel indicator, electronic
- Mulcher drum speed and direction bar
- Slope Indicate
- Throttle switch, rotary
- · Controls, seat mounted, fore/aft adjustment
- · Armrests, adjustable
- · Mirror, rearview, inside
- Single pedal combining deceleration and braking functions
- Independent forward/reverse speed settings
- Power port, 12 volt
- · Coat hook
- · Storage compartment
- · Cup holder
- Floor mat, rubber, heavy duty

#### **MULCHER HYDRAULICS**

- Hydraulics, 3 valve
- Load sensing hydraulics
- Single lever, three function control
- · Hydraulic pump and oil
- Closed-loop hydrostatic circuit
- Axial Piston variable displacement pump and motor

#### **POWER TRAIN**

- Cat C4.4 ACERT diesel engine, turbocharged, Tier 4 Final/ Stage IV certified with aftertreatment
- Aftercooler, Air-to-Air (ATAAC)
- Aluminum bar plate cooling system (radiator, power train)
- Air cleaner with precleaner, automatic dust ejection and underhood intake
- Dual path, closed-loop hydrostatic transmission
- Electric fuel priming pump
- Fuel/water separator
- Reversing fan

#### UNDERCARRIAGE

- SALT Undercarriage
- 6 roller track frame
- Track rollers, lifetime lubricated
- · Carrier rollers
- Track adjusters, hydraulic
- · Guards, front/rear guiding
- · Master link

#### **OTHER STANDARD EQUIPMENT**

- Cat Product Link<sup>TM</sup> PL641 Cellular
- C-Frame, VPAT, hydraulic cylinders and lines
- Lockable engine enclosures
- Front pull device
- Ecology drains (engine, power train and implement oil and engine coolant)
- Scheduled oil sampling ports (engine, power train implement oil)
- Vandalism protection
- · Hinged radiator grill
- Rearview camera

## **ANTIFREEZE**

• Extended life coolant, -37° C (-35° F)

#### **GUARDS**

- Guard, track guiding, center
- · Screen, rear, cab
- Screen, side, cab
- · Sweeps, front
- · Sweeps, rear
- · Heavy duty crankcase guard

# **D3K2 Mulcher Optional Equipment**

# **Optional Equipment**

Optional equipment may vary. Consult your Cat dealer for details.

## **OPERATOR STATION**

• Radio, AM/FM, Bluetooth

## **GUARDS**

- Guard, track guiding, center
- · Screen, rear, cab
- · Screen, side, cab
- Sweeps, front
- Sweeps, rear

## **BLADES**

- VPAT XL blade
- VPAT LGP blade
- VPAT Intermediate blade

#### **REAR ATTACHMENTS**

- Counterweight, rear
- Winch, retrieval

# **STARTING AIDS**

- Heater, engine, coolant, 120 volt
- Starting aid, ether

# **ANTIFREEZE**

• Extended life coolant, -50° C (-58° F)

# FIELD INSTALLED ATTACHMENT

• Winch, retrieval

# **D3K2 Mulcher**

For more complete information on Cat products, dealer services, and industry solutions, visit us on the web at **www.cat.com** 

© 2018 Caterpillar All rights reserved

Materials and specifications are subject to change without notice. Featured machines in photos may include additional equipment. See your Cat dealer for available options.

CAT, CATERPILLAR, SAFETY.CAT.COM, their respective logos, "Caterpillar Yellow" and the "Power Edge" trade dress, as well as corporate and product identity used herein, are trademarks of Caterpillar and may not be used without permission.

AEHQ7995-02 (07-2018) Replaces AEHQ7995-01

